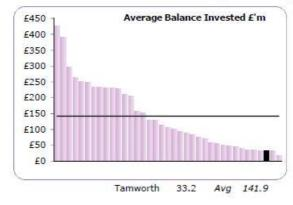
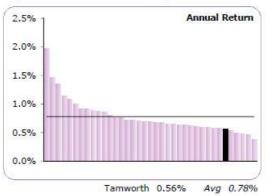
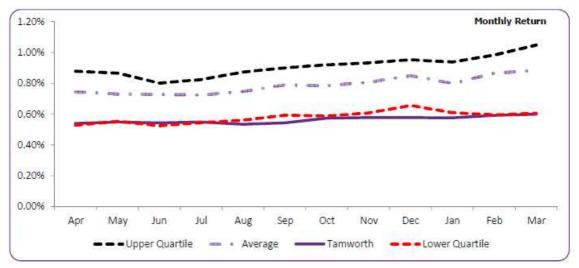
## COMBINED INVESTMENTS (excluding impaired investments)







|                | April  | May    | June   | July   | Aug    | Sept   | Oct    | Nov    | Dec    | Jan    | Feb    | March  | Year  |
|----------------|--------|--------|--------|--------|--------|--------|--------|--------|--------|--------|--------|--------|-------|
| Av Bal E'm     | 31.64  | 31.39  | 31.88  | 32.70  | 33.37  | 34.08  | 34.17  | 33.45  | 34.36  | 34.78  | 33.50  | 33.09  | 33.20 |
| Earned £'k     | 14.0   | 14.6   | 14.2   | 15.2   | 15.1   | 15.2   | 16.6   | 15.9   | 16.8   | 17.0   | 15.2   | 16.8   | 186.8 |
| Upper Quartile | 0.88%  | 0.87%  | 0.80%  | 0.82%  | 0.87%  | 0.90%  | 0.92%  | 0.93%  | 0.95%  | 0.94%  | 0.99%  | 1.05%  | 0.88% |
| Average        | 0.74%  | 0.73%  | 0.73%  | 0.73%  | 0.75%  | 0.79%  | 0.79%  | 0.81%  | 0.85%  | 0.80%  | 0.87%  | 0.88%  | 0.78% |
| % Return       | 0.54%  | 0.55%  | 0.54%  | 0.55%  | 0.53%  | 0.54%  | 0.57%  | 0.58%  | 0.58%  | 0.57%  | 0.59%  | 0.60%  | 0.56% |
| Lower Quartile | 0.53%  | 0.55%  | 0.53%  | 0.55%  | 0.56%  | 0.59%  | 0.59%  | 0.61%  | 0.66%  | 0.61%  | 0.60%  | 0.61%  | 0.59% |
| % Diff from Av | -0.20% | -0.18% | -0.19% | -0.18% | -0.21% | -0.25% | -0.21% | -0.23% | -0.27% | -0.22% | -0.28% | -0.29% |       |

